

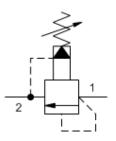


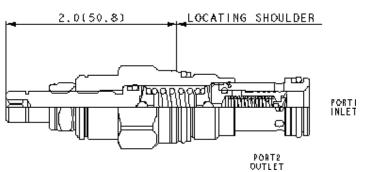
# Fast-acting, pilot-operated, balanced piston relief valve

# SERIES 1 / CAPACITY: 25 gpm / CAVITY: T-10A



snhy.com/RPEE





# **CONFIGURATION**

L	Control	Standard Screw Adjustment
Α	Adjustment Range	100 - 3000 psi (7 - 210 bar), 1000 psi (70 bar) Standard Setting
N	Seal Material	Buna-N
(none) Material/Coating		Standard Material/Coating

Fast-acting, pilot-operated, balanced piston relief cartridges are normally closed, pressure-limiting valves used to protect hydraulics components from pressure transients. Fast opening and closing is gained at the expense of — smoothness. When the pressure at the inlet (port 1) reaches the valve setting, the valve starts to open to tank (port 2), throttling flow to limit the pressure rise. These valves have low pressure rise vs. flow and are very fast.

# TECHNICAL DATA

NOTE: DATA MAY VARY BY CONFIGURATION. SEE CONFIGURATION SECTION.

Cavity	T-10A
Series	1
Capacity	25 gpm
Factory Pressure Settings Established at	4 gpm
Maximum Operating Pressure	5000 psi
Maximum Valve Leakage at 110 SUS (24 cSt)	2 in³/min.@1000 psi
Response Time - Typical	2 ms
Adjustment - No. of CW Turns from Min. to Max. setting	5
Valve Hex Size	7/8 in.
Valve Installation Torque	30 - 35 lbf ft
Adjustment Screw Internal Hex Size	5/32 in.
Locknut Hex Size	9/16 in.
Locknut Torque	80 - 90 lbf in.
Seal kit - Cartridge	Buna: 990010007
Seal kit - Cartridge	Polyurethane: 990010002
Seal kit - Cartridge	Viton: 990010006
Model Weight	0.31 lb.

**NOTES** 

For Series 1 cartridges configured with an O control (panel mount handknob), a .75 in. (19 mm) diameter hole is required in the panel.

© 2019 Sun Hydraulics

#### **CONFIGURATION OPTIONS**

# Model Code Example: RPEELAN

CONTROL (L) ADJUSTMENT RANGE (A) SEAL MATERIAL (N) MATERIAL/COATING L Standard Screw Adjustment A 100 - 3000 psi (7 - 210 bar), 1000 psi Standard Material/Coating N Buna-N (70 bar) Standard Setting C Tamper Resistant - Factory Set Viton /AP Stainless Steel, Passivated **B** 50 - 1500 psi (3,5 - 105 bar), 1000 psi **K** Handknob /LH Mild Steel. Zinc-Nickel (70 bar) Standard Setting O Handknob with Panel Mount C 150 - 6000 psi (10,5 - 420 bar), 1000 Y Tri-Grip Handknob psi (70 bar) Standard Setting **D** 25 - 800 psi (1,7 - 55 bar), 400 psi (28 bar) Standard Setting E 25 - 400 psi (1,7 - 28 bar), 200 psi (14 bar) Standard Setting W 150 - 4500 psi (10,5 - 315 bar), 1000

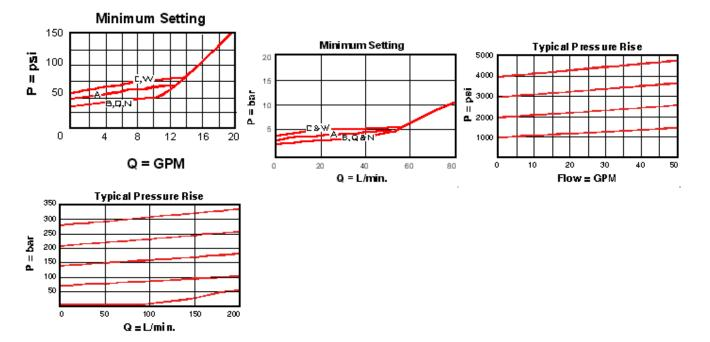
# **TECHNICAL FEATURES**

- All 2-port relief cartridges (except pilot reliefs) are physically and functionally interchangeable (same flow path, same cavity for a given frame size).
- Will accept maximum pressure at port 2; suitable for use in cross port relief circuits. If used in cross port relief circuits, consider spool leakage.
- Main stage orifice is protected by a 150-micron stainless steel screen.
- Not suitable for use in load holding applications due to spool leakage.
- Back pressure on the tank port (port 2) is directly additive to the valve setting at a 1:1 ratio.

psi (70 bar) Standard Setting

- W and Y controls (where applicable) can be specified with or without a special setting. When no special setting is specified, the valve is adjustable throughout its full range using the W or Y control. When a special setting is specified, this setting represents the maximum setting of the valve.
- Incorporates the Sun floating style construction to minimize the possibility of internal parts binding due to excessive installation torque and/or cavity/cartridge
  machining variations.

# PERFORMANCE CURVES



© 2019 Sun Hydraulics 2 of 2