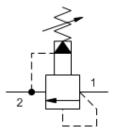


MODEL RPEC

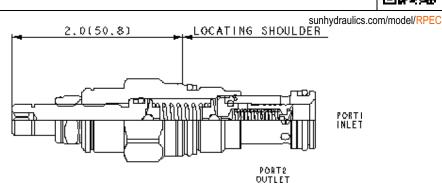
Pilot-operated, balanced piston relief valve SERIES 1 / CAPACITY: 25 gpm / CAVITY: T-10A





CONFIGURATION

L	Control	Standard Screw Adjustment	
Q	Adjustment Range	60 - 400 psi (4 - 28 bar), 200 psi (14 bar) Standard Setting	
Ν	Seal Material	Buna-N	
(nor	e) Material/Coating	Standard Material/Coating	



Pilot-operated, balanced-piston relief cartridges are normally closed pressure regulating valves. When the pressure at the inlet (port 1) reaches the valve setting, the valve starts to open to tank (port 2), throttling flow to regulate the pressure. These valves are accurate, have low pressure rise vs. flow, they are smooth and quiet, and are moderately fast.

TECHNICAL DATA

NOTE: DATA MAY VARY BY CONFIGURATION. SEE CONFIGURATION SECTION.

Cavity	T-10A	
Series	1	
Capacity	25 gpm	
Factory Pressure Settings Established at	4 gpm	
Maximum Operating Pressure	5000 psi	
Maximum Valve Leakage at 110 SUS (24 cSt)	2 in ³ /min.@1000 psi	
Response Time - Typical	10 ms	
Adjustment - No. of CW Turns from Min. to Max. setting	5	
Valve Hex Size	7/8 in.	
Valve Installation Torque	30 - 35 lbf ft	
Adjustment Screw Internal Hex Size	5/32 in.	
Locknut Hex Size	9/16 in.	
Locknut Torque	80 - 90 lbf in.	
Seal kit - Cartridge	Buna: 990010007	
Seal kit - Cartridge	EPDM: 990010014	
Seal kit - Cartridge	Polyurethane: 990010002	
Seal kit - Cartridge	Viton: 990010006	
Model Weight	0.31 lb.	

NOTES For Series 1 cartridges configured with an O control (panel mount handknob), a .75 in. (19 mm) diameter hole is required in the panel.

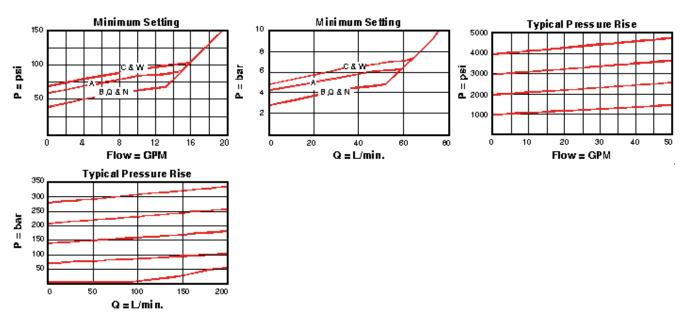
CONFIGURATION OPTIONS

Model Code Example: RPECLQN

CONTROL	(L) ADJUSTMEN	T RANGE	(Q) <u>SEAL</u> N	IATERIAL (N)	MATERIAL/COATING
 L Standard Screw Adjustment C Tamper Resistant - Factory Set K Handknob O Handknob with Panel Mount W Hex Wrench Adjustment Y Tri-Grip Handknob 	 bar) Stand A 100 - 3000 (70 bar) St W 150 - 4500 psi (70 bar B 50 - 1500 (70 bar) St C 150 - 6000 psi (70 bar N 60 - 800 psi 	i (4 - 28 bar), 200 psi (ard Setting psi (7 - 210 bar), 1000 andard Setting psi (10,5 - 315 bar), 10) Standard Setting usi (3,5 - 105 bar), 1000 andard Setting psi (10,5 - 420 bar), 10) Standard Setting si (4 - 55 bar), 400 psi (ard Setting	E EPC p psi V Vito 000 0 psi 000	DM	Standard Material/Coating /AP Stainless Steel, Passivated /LH Mild Steel, Zinc-Nickel

TECHNICAL FEATURES

- All 2-port relief cartridges (except pilot reliefs) are physically and functionally interchangeable (same flow path, same cavity for a given frame size).
- Cartridges configured with EPDM seals are for use in systems with phosphate ester fluids. Exposure to petroleum based fluids, greases and lubricants will damage the seals.
- Will accept maximum pressure at port 2; suitable for use in cross port relief circuits. If used in cross port relief circuits, consider spool leakage.
- Main stage orifice is protected by a 150-micron stainless steel screen.
- Not suitable for use in load holding applications due to spool leakage.
- Back pressure on the tank port (port 2) is directly additive to the valve setting at a 1:1 ratio.
- W and Y controls (where applicable) can be specified with or without a special setting. When no special setting is specified, the valve is adjustable throughout its full range using the W or Y control. When a special setting is specified, this setting represents the maximum setting of the valve.
- Corrosion resistant cartridge valves are intended for use in corrosive environments and are identified by the model code suffix /AP for external stainless steel
 components, or /LH for external zinc-nickel plated components. See the CONFIGURATION section for all options. For further details, please see the Materials of
 Construction page located under TECH RESOURCES.
- Incorporates the Sun floating style construction to minimize the possibility of internal parts binding due to excessive installation torque and/or cavity/cartridge
 machining variations.



PERFORMANCE CURVES

RELATED MODELS

• RPEC8 Pilot-operated, balanced piston relief main stage with integral T-8A control cavity