

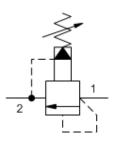
MODEL RPEC

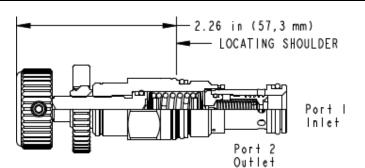
Pilot-operated, balanced piston relief valve

SERIES 1 / CAPACITY: 25 gpm / CAVITY: T-10A



snhy.com/RPEC





### **CONFIGURATION**

K	Control	Handknob
W	Adjustment Range	150 - 4500 psi (10,5 - 315 bar), 1000 psi (70 bar) Standard Setting
N	Seal Material	Buna-N
(none) Material/Coating		Standard Material/Coating

Pilot-operated, balanced-piston relief cartridges are normally closed pressure regulating valves. When the pressure at the inlet (port 1) reaches the valve setting, the valve starts to open to tank (port 2), throttling flow to regulate the pressure. These valves are accurate, have low pressure rise vs. flow, they are smooth and quiet, and are moderately fast.

# **TECHNICAL DATA**

NOTE: DATA MAY VARY BY CONFIGURATION. SEE CONFIGURATION SECTION.

Cavity	T-10A
Series	1
Capacity	25 gpm
Factory Pressure Settings Established at	4 gpm
Maximum Operating Pressure	5000 psi
Maximum Valve Leakage at 110 SUS (24 cSt)	2 in³/min.@1000 psi
Response Time - Typical	10 ms
Adjustment - No. of CW Turns from Min. to Max. setting	5
Valve Hex Size	7/8 in.
Valve Installation Torque	30 - 35 lbf ft
Adjustment Screw Internal Hex Size	5/32 in.
Locknut Hex Size	9/16 in.
Locknut Torque	80 - 90 lbf in.
Seal kit - Cartridge	Buna: 990010007
Seal kit - Cartridge	EPDM: 990010014
Seal kit - Cartridge	Polyurethane: 990010002
Seal kit - Cartridge	Viton: 990010006
Model Weight	0.39 lb.

**NOTES** 

For Series 1 cartridges configured with an O control (panel mount handknob), a .75 in. (19 mm) diameter hole is required in the panel.

© 2019 Sun Hydraulics

#### **CONFIGURATION OPTIONS**

### Model Code Example: RPECKWN

CONTROL (K) ADJUSTMENT RANGE (W) SEAL MATERIAL (N) MATERIAL/COATING **K** Handknob **W** 150 - 4500 psi (10,5 - 315 bar), 1000 Standard Material/Coating N Buna-N psi (70 bar) Standard Setting L Standard Screw Adjustment **E** EPDM /AP Stainless Steel, Passivated A 100 - 3000 psi (7 - 210 bar), 1000 psi C Tamper Resistant - Factory Set V Viton /LH Mild Steel. Zinc-Nickel (70 bar) Standard Setting O Handknob with Panel Mount **B** 50 - 1500 psi (3,5 - 105 bar), 1000 psi W Hex Wrench Adjustment (70 bar) Standard Setting Y Tri-Grip Handknob C 150 - 6000 psi (10,5 - 420 bar), 1000 psi (70 bar) Standard Setting **N** 60 - 800 psi (4 - 55 bar), 400 psi (28 bar) Standard Setting Q 60 - 400 psi (4 - 28 bar), 200 psi (14

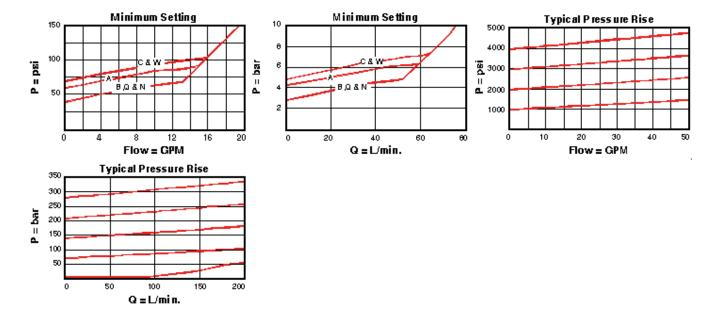
### **TECHNICAL FEATURES**

- All 2-port relief cartridges (except pilot reliefs) are physically and functionally interchangeable (same flow path, same cavity for a given frame size).
- Cartridges configured with EPDM seals are for use in systems with phosphate ester fluids. Exposure to petroleum based fluids, greases and lubricants will damage
  the seals
- Will accept maximum pressure at port 2; suitable for use in cross port relief circuits. If used in cross port relief circuits, consider spool leakage.
- Main stage orifice is protected by a 150-micron stainless steel screen.
- Not suitable for use in load holding applications due to spool leakage.
- Back pressure on the tank port (port 2) is directly additive to the valve setting at a 1:1 ratio.

bar) Standard Setting

- W and Y controls (where applicable) can be specified with or without a special setting. When no special setting is specified, the valve is adjustable throughout its full range using the W or Y control. When a special setting is specified, this setting represents the maximum setting of the valve.
- Corrosion resistant cartridge valves are intended for use in corrosive environments and are identified by the model code suffix /AP for external stainless steel
  components, or /LH for external zinc-nickel plated components. See the CONFIGURATION section for all options. For further details, please see the Materials of
  Construction page located under TECH RESOURCES.
- Incorporates the Sun floating style construction to minimize the possibility of internal parts binding due to excessive installation torque and/or cavity/cartridge
  machining variations.

## PERFORMANCE CURVES



#### **RELATED MODELS**

• RPEC8 Pilot-operated, balanced piston relief main stage with integral T-8A control cavity

© 2019 Sun Hydraulics 2 of 2