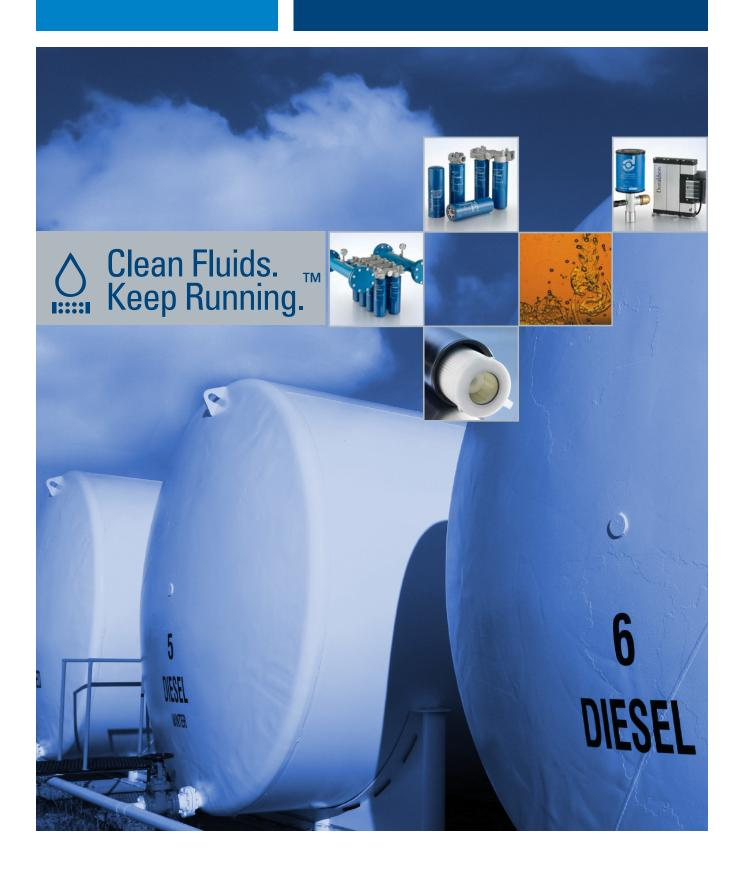
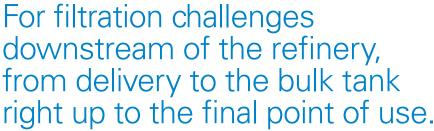


Donaldson Delivers

Clean Fuel & Lubricant Solutions™









Why Filter Fuels & **Lubricants?**

The sophistication of today's equipment, such as the increase in injection pressures on diesel engines, requires higher cleanliness levels than ever before.

Donaldson bulk filtration systems can save on costly component replacement, minimize downtime, and prevent a decrease in fuel efficiency due to injector wear. In short, Donaldson reduces your total cost of ownership.

Fuels and oils are transported from the refinery to the bulk tank storage site by truck, rail or pipeline.





From there it is loaded into another truck and delivered to your site.



Once in storage at your site, it can either be transferred to smaller tanks or dispensed directly into equipment.





Typical storage tank contaminated with dirt, water, and microbial growth

Contaminants and water are the enemies of fuels and lubricants, robbing vehicles and equipment of performance and longevity.

Removing contaminants with bulk filtration prior to pumping fluids into equipment allows on-board filtration systems to do their job better, while supporting the advanced system technology required to meet new regulations.

Each time fluids are transferred, more contamination can be introduced.

Clean Fuel & Lubricant Solutions

Clean.

Donaldson single-pass filtration on the inlet reduces the risk of contamination in bulk storage tanks and helps maintain desired cleanliness levels.

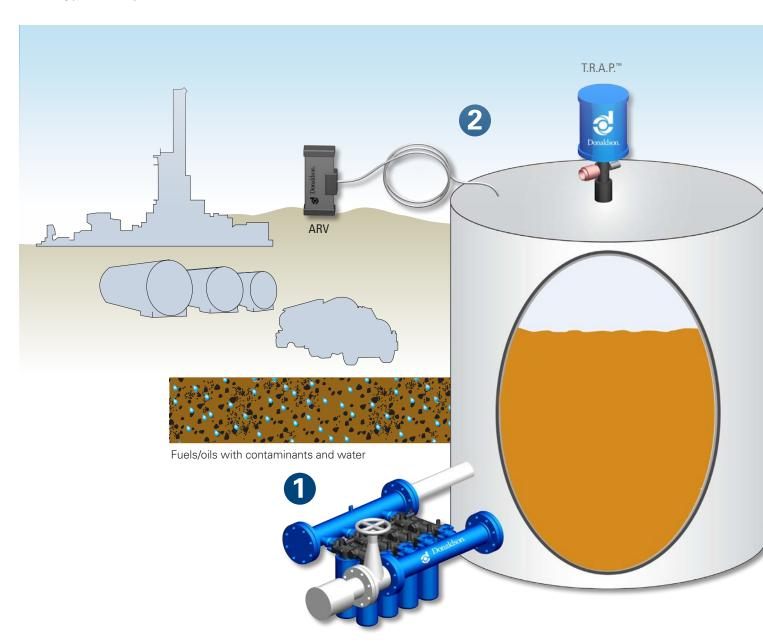
Compact and easy to replace, Donaldson filters are an important line of defense in maintaining fluid quality, and can be configured for high flow rates while minimizing pressure drop.

Protect.

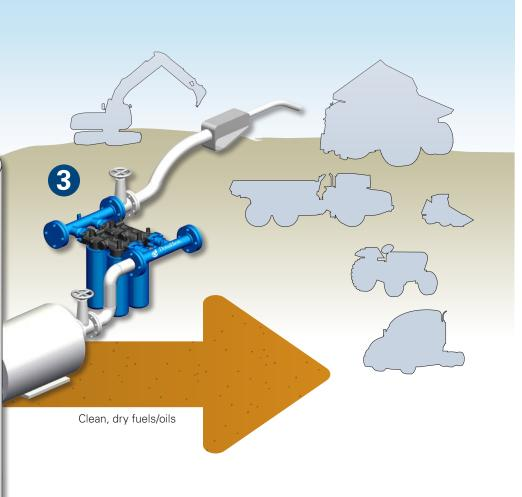
Water absorbing filters, T.R.A.P.™ breathers and Active Reservoir Vent™ (ARV) products reduce the risk of moisture and contaminants entering a bulk storage tank so that fluids are kept clean and dry. Used together, they'll help guard fluids from free water, airborne contamination and microbial growth for as long as they stay in storage.

Polish.

Because unstable fluids and the tank itself can be a source of contamination, final filtration on the outlet with Donaldson filters ensures that targeted ISO cleanliness levels are achieved.







Clean. Protect. Polish."

Donaldson Delivers

Superior Bulk Fluid Filtration

Increased availability

Lower total cost of ownership

Modular solutions

Custom designs

Compact installation

Low installation costs

Easily serviced

Easily shipped

Variable flow rates

Minimal pressure drop

Material compatibility

Low inventory costs

Maximize Fuel Efficiency

Choosing the Right Filter

Achieving the Target Cleanliness of a Fluid

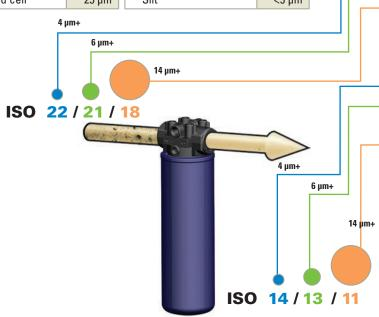
ISO 4406 contamination codes consist of three numbers

corresponding to the number of particles of 4 microns and larger, 6 microns and larger, and 14 microns and larger present in the fluid. This page illustrates what it means to start with a contamination of ISO 22/21/18 and target a cleanliness of ISO 14/13/11.

Sizes of Familiar Particles in Microns

Grain of table salt	100 µm
Human hair	80 µm
Lower limit of visibility	40 µm
White blood cell	25 µm

Talcum powder	10 μm
Red blood cell	8 µm
Bacteria	2 μm
Silt	<5 μm



ISO 4406 Contamination Codes

Range of number of particles per milliliter

. 3	•	•				
Code	More Than	Up to & Including				
24	8,000,000	16,000,000				
23	4,000,000	8,000,000				
22	2,000,000	4,000,000				
21	1,000,000	2,000,000				
20	500,000	1,000,000				
19	250,000	500,000				
18	130,000	250,000				
17	64,000	130,000				
16	32,000	64,000				
15	16,000	32,000				
14	8,000	16,000				
13	4,000	8,000				
12	2,000	4,000				
11	1,000	2,000				
10	500	1,000				
9	250	500				
8	130	250				
7	64	130				
6	32	64				
5	16	32				
4	8	16				
3	4	8				
2	2	4				
1	1	2				

Donaldson Recommended ISO Cleanliness Ratings

ISO 22/21/18



Typical cleanliness of delivered fluids

ISO 18/16/13



Target rating for heavy gear/ engine oils

ISO 16/14/11



Target rating for hydraulic/ transmission oils

ISO 14/13/11




Target rating for diesel fuel


Single Pass Filtration

Designed for systems of any size, with minimal pressure drop


Donaldson bulk assemblies are manufactured and piped in parallel flow configurations to reduce pressure drop across the assembly, providing single-pass filtration performance, resulting in the targeted fluid cleanliness.



The flow is split between the two filters shown. Half of the flow travels through the first filter and the remaining flow travels through the second filter. Flow does not travel through both filters in sequence.



Fluids pass through the media and cleanliness targets are achieved in a single pass.



Clean fluid is pushed out of the filter, through the head and out into storage or for use.

Donaldson Delivers

Material Compatibility

Donaldson bulk heads are constructed of aluminum with steel inserts to prevent excessive metal-to-metal bonding, or galling, between the head and the filter.

Viton® seals are used in all designs to maintain compatibility with most fluids. All bulk filter head utilize o-ring seals

Manifolds are constructed of painted carbon steel pipe with SAE 150 flanges. Manifolds are used to plumb together multiple dual heads (P568583) to handle high flow rates.

Viton is a registered trademark of E. I. du Pont de Nemours and Company.

Clean

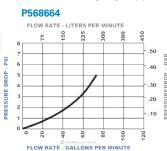
Filters and Filter Heads

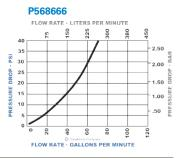
Clean fuels and oils on the inlet side to maintain cleanliness levels in bulk storage tanks. These products can also be used on the outlet.

FILTERS	Typical Fluid Applications	Max. Working Pressure	Rated Static Burst	Max. Flow Range	Operating Temperature	Cleanliness	ISO Filter Efficiency
P568664	Engine Oil and Gear Oil			CE /24C la		18/16/13	25 micron@ Beta 2000
P568665	Transmission Oil and Hydraulic Oil	350 PSI/24.1 bar	800 PSI/55.2 bar		-40°F-190°F/-40°C -88°C	16/14/11	7 micron @Beta 2000
P568666	All Fuels	330 F31/24.1 Dai		65 gpm/246 lpm		14/13/11	4 micron@Beta 2000
P570248	Water-Absorbing for Ethanol-Free Fluids*						20 micron@Beta 2000

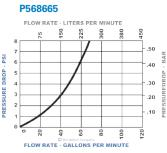
^{*}Designed with expanding media that prevents water from entering storage or equipment tanks. Not recommended for contamination removal.










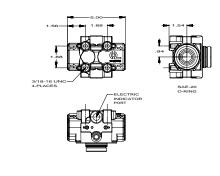


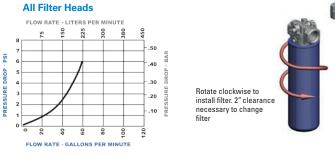


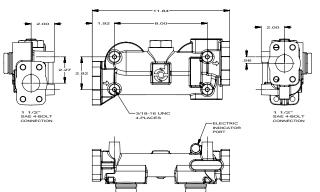


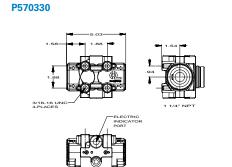
FILTER HEADS	Filter Quantity	Mounting Connection	Max. Working Pressure	Rated Static Burst	Max. Flow Range
P570329	1	SAE-20 O-Ring			65 gpm/246 lpm
P570330	1	1 1/4" NPT	350 PSI/24 bar	800 PSI/55 bar	65 gpm/246 lpm
P568583	2	1 1/2" SAE 4-Bolt			125 gpm/473 lpm

P570329









P568583

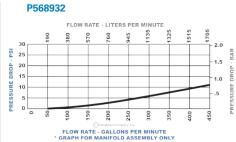
Clean

Manifold Assemblies

MANIFOLDS	Filter Quantity	Mounting Connection	Max. Flow Range
P561880	4	2" 150 Flange	250 gpm/946 lpm
P568932	8	4" ANSI 150 Flange	500 gpm/1893 lpm
P568933	10	4" ANSI 150 Flange	600 gpm/2271 lpm





P561880 FLOW RATE - LITERS PER MINUTE

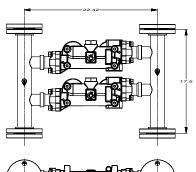


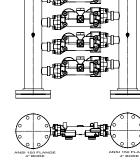


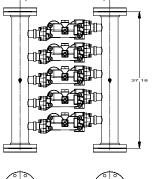


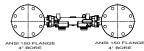












Protect your investment while it's in storage

The Donaldson T.R.A.P.^{™1} breather reduces the risk of dust and moisture entering storage tanks from the vent while allowing high flow rates of fluid into and out of the tank.

Protect fluids in storage from moisture with Active Reservoir Vent™

(ARV). It draws moisture from fluids with dry compressed air².

An **ARV** blows a blanket of dry air over fluids in storage to remove free and emulsified water.





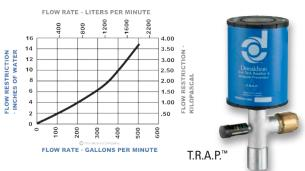
ARV	Flow Rate (scfm)	Recommended Maximum Reservoir Size			Depth	Weight	Medium	Mounting Connection	Electrical Requirements	
P568790	3	10,000 Gal/37,900 Liters	14"/355 mm	12"/300 mm	5"/127 mm	15 lbs/7 kg	Compressed Air/Nitrogen	1/2" NPTF	110 V/50-60 Hz AC, Approx.4W	
P568791	10	30,000 Gal/113,700 Liters	35"/889 mm	12 /300 11111	3 /12/ 111111	33 lbs/15 kg	Compressed Alf/Mitrogen	I/Z INPIF	110 V/30-00 HZ AC, Approx.4VV	

T.R.A.P.™ breathers prevent dirt and moisture from entering storage tanks from the vent, resulting in cleaner, drier air.

T.R.A.P. BREATHER	Max.Flow Range	Filter Efficiency	Replacement filter	Connection
KYX920006	500 gpm/1893 lpm	>97% at 3 micron	P923075	1.5" NPT Female

How a T.R.A.P.™ Breather Works





Intake Cycle (Inhalation)

- The circuit "breathes in" air containing moisture vapor.
- The T.R.A.P. breather strips moisture and particulate from the incoming air, allowing only clean, dry air to enter the circuit.

Outflow Cycle (Exhalation)

- 3 During the "exhalation" cycle, The T.R.A.P. breather allows unrestricted airflow outward.
- The outflow of dry air picks up the moisture collected by the T.R.A.P. breather during intake, and "blows it back out" fully regenerating the T.R.A.P. breather's water-holding capacity.

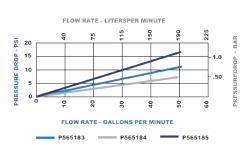
¹Thermally Reactive Advanced Protection

²Compressed air and power not provided by Donaldson

Designed for high pressure delivery systems out of bulk storage tanks

Point-of-use products "polish" or remove any contaminants that may have been picked up in storage or during final transfer. Heads, filters and manifolds highlighted in the "Clean" section (on pages 8-9) are also used to polish fluids as they come out of storage. For higherpressure delivery systems refer to the products below.



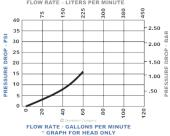


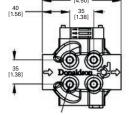


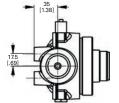
Rotate clockwise 2" clearance necessary to change filter

POINT-OF- USE FILTERS	Typical Fluid Applications	Element Collapse Rating	Max. Working Pressure	Rated Static Burst	Max. Flow Range	Operating Temperature	Micron	Seals
P565183							15	
P565184	For Hydraulic, Gear, Transmission and Engine Oils						4	Viton®
P565185							7	
P569826		300 PSI/20 Bar	800 PSI/55 Bar	1700 PSI/117 Bar	50 gpm/189 lpm	-20°F-250°F/-29°C-121°	2	
P569824	For Slaudrol®						5	EPDM
P569823	For Skydrol®						8	ELDIN
P569825							14	

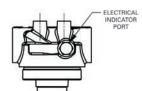
POINT-OF- USE FILTER HEADS	Max. Working Pressure	Rated Static Burst	Max. Flow Range	Filter Quantity	Operating Temperature	Material	Compatible Filters	Mounting Connection	
P566023						Aluminum head	P565183	Single Head SAE-16 O-Ring	
P566024	- 800 PSI/55 Bar	200 201/25 2		50 gpm/189 lpm	1	-40DF-250DF/-40DC-121 DC	with Viton seals	P565184 P565185	Single Head with 50 PSI //3.5 Bar Bypass SAE-16 O-Ring
P569830		r 1700 PSI/117 Bar	Aluminum head				P569826 P569824	Single Head SAE-16 O-Ring	
P569831						with EPDM seals for Skydrol®	P569823 P569825	Single Head with 50 PSI //3.5 Bar Bypass SAE-16 O-Ring	











Understanding ISO Codes

Choosing the ideal filters for your system doesn't need to be complicated. Just remember a few key principles:

Fluid viscosity plays an important role in restricting the flow through filters. It's crucial to select the proper filter to maintain adequate flow and avoid excessive pressure drops (see page 13 for viscosity data).

Selecting the right micron rating to achieve targeted ISO cleanliness without overbuilding the system will help avoid unnecessary cost.

Different types of oil have different properties. Choose a filter with the most compatible media-to-fluid properties.

Data Necessary for Sizing Filtration Systems

Fluid usage

Fluid properties to determine viscosity at transfer temperature

Flow rate and pressure

Typical Fluid Applications	Viscosity	Target Iso Cleanliness	FILTERS
Diesel Fuel	0-100 cSt	14/13/11	P568666
Transmission Oil Hydraulic Oil Glycols <150°F Hydraulic Based Water Emulsions	0-500 cSt	16/14/13	P568665
Engine Lube Oils Gear Oils Glycols Phosphate Esters	0-6000 cSt	18/16/13	P568664



Donaldson Delivers

Water Detection



Are your bulk fluids passing large amounts of free water downstream contaminating

vehicles and equipment?

Water detection filters and systems, constructed with super absorbent media, will help you prevent downstream contamination. Installation of Donaldson's water absorbing filter (P570248) will stop flow if large amounts of free water are detected in your fluids. Designing systems with water detection filters requires careful sizina considerations. A Donaldson specialist will assist in configuring a system that meets your specific needs for flow and pressure drop.

Temperature and Viscosity

The Importance of Temperature in Sizing Your Filtration System

Fluid viscosity, measured in centistokes (cSt) or Saybolt Seconds Universal (SSU or SUS), is the resistance of a fluid to flow (thickness of fluid). Low viscosity fluids pass through filters with less resistance than high viscosity fluids. Higher fluid viscosities have higher pressure drops due to higher resistance passing through the media.

The colder the fluid, the higher the viscosity, so the lowest potential temperature of the fluid is the best measure for sizing a bulk filtration system. Due to the high specific heat capacity of fluids, the lowest ambient temperature may not be an accurate reflection of the actual fluid temperature. Avoid oversizing your system by using the stored fluid temperature and not the lowest ambient temperature, which tends to be lower than the temperature of the fluid in storage or transport.

Data Necessary for Sizing Filtration Systems

Fluid usage

Fluid properties to determine viscosity at transfer temperature

Flow rate and pressure

Fuel/Oil Kinematic Viscosity Combined With Temperature in Centistokes cSt

SAE Gear Oil				75W		80W	85W		90		140		
SAE E	ngine O	il	5W	10W		20	20 30 40 5		50				
ISO Gr	ISO Grade 15		15	22	32	46	68	100	150	220	320	460	680
°F	°C	Diesel											
248	120				3.7	3.5	5.7	7.3	9.3	11.7	14.7	18.2	22.9
230	110				4.4	5.5	7.0	9.0	11.7	14.9	18.9	23.7	30.2
212	100		1	4.5	5.4	6.8	8.8	11.4	15.0	19.4	25.0	31.8	41.1
194	90		3	5.3	6.7	8.5	11.2	14.8	19.8	26.0	34.1	44.0	57.9
176	80		5	6.5	8.5	11.0	14.8	19.9	27.1	36.2	48.2	63.3	84.8
158	70		6.2	8.5	11.1	14.8	20.2	27.7	38.5	52.4	71.1	95.2	130
140	60		8	12	15.1	20.6	28.7	40.2	57.2	79.6	110	151	211
122	50		11	15	21.5	29.9	42.9	61.5	98.7	128	181	254	365
104	40	1	15	22	32	46	68	100	150	220	320	460	680
86	30	2	21	32	50.7	75.6	116	175	271	409	613	907	1380
68	20	3	33	51	86.7	135	214	334	536	838	1290	1980	3130
50	10	4	52	87	162	264	438	711	1190	1920	3070	4870	8020
32	0	5	85	180	340	585	1020	1720	2990	5060	8400	13900	23900
14	-10	9	185	375	820	1500	2770	4880	8890	15700	27200	47000	85000
-4	-20	15	400	800	2350	4650	9120	16800	32300	60000			

Flow Rate and Pressure

Bulk filtration systems need to be designed properly in order to meet a desired cleanliness rating. Choosing the correct filter and applying the right amount of filters for a specific viscosity to maintain minimal pressure drop is critical to configure an efficient system for a given application.

Data Necessary for Sizing Filtration Systems

Fluid usage

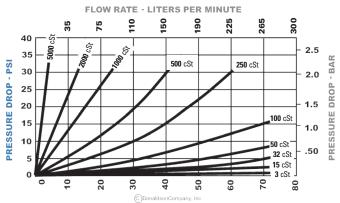
Fluid properties to determine viscosity at transfer temperature

Flow rate and pressure

Increased **flow rate** increases resistance as fluids pass through filters, making it harder to maintain ideal system pressure. Combined with viscosity, targeted flow rate is another critical factor in designing filtration systems.

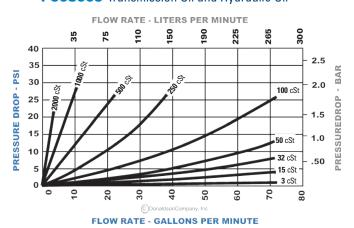
These charts demonstrate the pressure drop experienced by fluids of various viscosities as the flow rate increases through a selected filter. The more vertical the line, the more filters need to be added to the system to distribute the volume of fluid, effectively reducing the flow rate through each filter and maintaining optimal pressure.

P568664 Engine Oil and Gear Oil

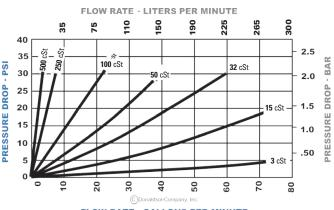


FLOW RATE - GALLONS PER MINUTE

P568665 Transmission Oil and Hydraulic Oil



P568666 All Fuels



System Sizing

Customizing Your System

Steps to Sizing a Bulk Application

Example

		•	
1	Define product flow rate, fluid type and pressure drop restriction. New systems should ideally have less than 15 PSI/1 Bar pressure drop.	Flow rate	40 gpm/151 lpm
		Fluid type	ISO 68 hydraulic/ transmission fluid
		System Pressure Drop	10 PSI/.7 Bar
2	Use the table on the previous page to determine fluid viscosity using the fluid type and temperature.	Temperature at transfer	68°F/20°C
		Viscosity of ISO 68 at 68°F/20°C	214 cSt
3	Select the appropriate filter (see pages 8 and 11).	P568665	
4	Determine the pressure drop using the flow rate and the fluid viscosity, according to the appropriate chart. This number will be the pressure drop through one filter.	20 PSI/1.4 Bar is the approximated pressure drop for ISO 68 at 68°F/20°C through a P568665 filter.	
5	Divide the pressure drop resulting from step 4 by the desired system pressure drop. This number is the amount of filters necessary to clean the fluid properly at the determined flow rate.	20 (total PSI) / 10 (system pressure drop) 1.4 (total Bar) / .7 (system pressure drop) = 2	
Result:		This application requires t	wo P568665 filters.

Floud Type?

Flow Rak?

Flow Park?

How much?

How often?

Jogan

There's no need to do it alone.

Let a Donaldson specialist assist you by providing recommendations on sizing and positioning of Donaldson filters. You can help us design your system by providing:

Responses to steps 1-5 above.

A schematic of your fluid transfer process (hand sketches work great), and/or

Photographs of your site (tanks, inlets and outlets).

Just call the number on the back to get started.











Global Presence with Local Touch

Donaldson has established a global distribution network to serve our customers locally as well as worldwide. We operate as a global company with a network for primary distribution locations that support a mature hub of regional distribution centers and warehouses.

Donaldson distribution centers are strategically located to quickly and accurately deliver filtration and exhaust products wherever replacement products are needed. We work with a network of transportation, third party logistics companies, consolidators, and cross-docking facilities to meet or exceed our customers' requirements.

All regions of the world benefit from our global umbrella of distribution centers. We focus our efforts on local support and the capabilities of our staff. We continue to make significant investments in facilities, systems, supply chain relationships and staffing to offer the best order fulfillment options available.





Donaldson Company, Inc. PO Box 1299 Minneapolis, MN 55440-1299

Minneapolis, MN
55440-1299
Mexico, Latin America & Caribbean 52-449-910-6150
Brazil 55-11-2119-1604
www.buydonaldson.com

www.donaldsonbulkfiltration.com

Brochure No. F111500 (8/12)

Brochure No. F111500 (8712)
© 2011 Donaldson Company, Inc. All rights reserved. Donaldson Company, Inc. reserves the right to change or discontinue any model or specification at any time and without notice. Printed in the U.S.A.

bulk.filtration@donaldson.com

North America 800-374-1374

Europe 32-16-38-3811

Japan 81-42-540-4112

Korea 82-2-517-3333

Australia 61-02-4350-2033 **India** 91-124-2290060

South Africa 27-11-997-6000

South East Asia 65-6311-7373

Greater China 852-2405-8388