

Free flow nose to side check valve

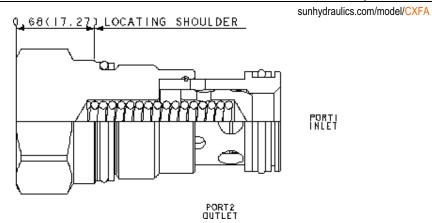
SERIES 2 / CAPACITY: 40 gpm / CAVITY: T-5A





CONFIGURATION

X	Control	Not Adjustable		
F	Cracking Pressure	100 psi (7 bar)		
N	Seal Material	Buna-N		
(none) Material/Coating		Standard Material/Coating		



Free-flow, nose-to-side check valves are on/off circuit components that allow free flow from the inlet (port 1) to the outlet (port 2) and block flow in the opposite direction.

TECHNICAL DATA

NOTE: DATA MAY VARY BY CONFIGURATION. SEE CONFIGURATION SECTION.

Cavity	T-5A		
Series	2		
Capacity	40 gpm		
Maximum Operating Pressure	5000 psi		
Maximum Valve Leakage at 110 SUS (24 cSt)	1 drops/min.		
Valve Hex Size	1 1/8 in.		
Valve Installation Torque	45 - 50 lbf ft		
Seal kit - Cartridge	Buna: 990203007		
Seal kit - Cartridge	EPDM: 990203014		
Seal kit - Cartridge	Viton: 990203006		
Model Weight	0.42 lb.		

CONFIGURATION OPTIONS

Model Code Example: CXFAXFN

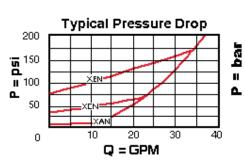
CONTROL	(X)	CRACKING PRESSURE	(F)	SEAL MATERIAL	(N)	MATERIAL/COATING
X Not Adjustable		F 100 psi (7 bar)		N Buna-N		Standard Material/Coating
		A 4 psi (0,3 bar)		E EPDM		/AP Stainless Steel, Passivated
		C 30 psi (2 bar)		V Viton		/LH Mild Steel, Zinc-Nickel
		B 15 psi (1 bar)				
		D 50 psi (3,5 bar)				
		E 75 psi (5 bar)				

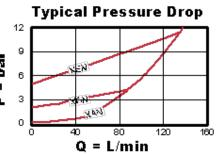
TECHNICAL FEATURES

- Two-port check valves share the same cavity for a given frame size, however, pay close attention as flow paths may be in opposite directions.
- Check valves offer extremely low leakage rates with a maximum leakage of less than 1 drop per minute (0,07 cc/min).
- Will accept 5000 psi (350 bar) at ports 1 and 2.
- Cartridges configured with EPDM seals are for use in systems with phosphate ester fluids. Exposure to petroleum based fluids, greases and lubricants will damage
- Corrosion resistant cartridge valves are intended for use in corrosive environments and are identified by the model code suffix /AP or /LH (see CONFIGURATION section). For further details, please see the Materials of Construction page.
- Incorporates the Sun floating style construction to minimize the possibility of internal parts binding due to excessive installation torque and/or cavity/cartridge machining variations.

PERFORMANCE CURVES

© 2019 Sun Hydraulics 1 of 2





© 2019 Sun Hydraulics 2 of 2