

MODEL

Fixed orifice, non-pressure compensated, flow control valve with reverse flow check

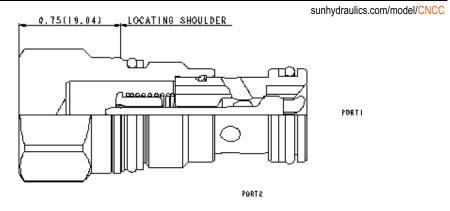
SERIES 1 / CAPACITY: 15 gpm / CAVITY: T-13A





CONFIGURATION

X	Control	Not Adjustable
С	Setting Range	30 psi (2 bar) Cracking Pressure, .016153 in. (0,4 - 3,9 mm)
N	Seal Material	Buna-N
(none) Material/Coating		Standard Material/Coating



- This valve is a fixed-orifice, non-pressure-compensated flow control with a reverse flow check. The flow setting is specified by the user and is set at the factory.

TECHNICAL DATA

NOTE: DATA MAY VARY BY CONFIGURATION. SEE CONFIGURATION SECTION.

Cavity	T-13A
Series	1
Capacity	15 gpm
Maximum Operating Pressure	5000 psi
Orifice Range	.016153 in.
Valve Hex Size	7/8 in.
Valve Installation Torque	30 - 35 lbf ft
Seal kit - Cartridge	Buna: 990010007
Seal kit - Cartridge	Polyurethane: 990010002
Seal kit - Cartridge	Viton: 990010006
Model Weight	0.22 lb.

CONFIGURATION OPTIONS

Model Code Example: CNCCXCN

CONTROL (X) SETTING RANGE (C) SEAL MATERIAL (N) MATERIAL/COATING

X Not Adjustable

C 30 psi (2 bar) Cracking Pressure, .016 -.153 in. (0,4 - 3,9 mm)

A 4 psi (0,3 bar) Cracking Pressure, .016 - .153 in. (0,4 - 3,9 mm)

B 15 psi (1 bar) Cracking Pressure, .016 -.153 in. (0,4 - 3,9 mm)

D 50 psi (3,5 bar) Cracking Pressure, .016 - .153 in. (0,4 - 3,9 mm)

E 75 psi (5 bar) Cracking Pressure, .016 -.153 in. (0,4 - 3,9 mm)

F 100 psi (7 bar) Cracking Pressure, .016 - .153 in. (0,4 - 3,9 mm)

N Buna-N Standard Material/Coating **V** Viton

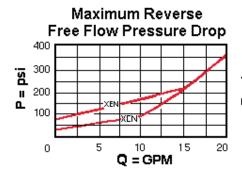
/AP Stainless Steel, Passivated /LH Mild Steel, Zinc-Nickel

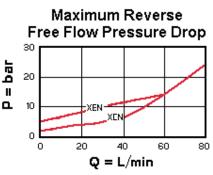
© 2020 Sun Hydraulics 1 of 2

TECHNICAL FEATURES

- Customer must specify the orifice diameter.
- All 2-port flow control cartridges are physically and functionally interchangeable (i.e. same flow path, same cavity for a given frame size). However, cartridge
 extension dimensions from the mounting surface may vary.
- These are essentially check valves with bypass orifices. The flow path matches Sun's flow controls and can be used in any flow control manifolds. Valves with the opposite direction of flow can be found under check valves with bypass orifices.
- Because these valves are non-compensating devices, the fixed orifice size will regulate flow through the valve in proportion to the square root of the pressure differential across ports 1 and 2.
- The customer specified orifice diameter is stamped on one of the cartridge's hex faces.
- Incorporates the Sun floating style construction to minimize the possibility of internal parts binding due to excessive installation torque and/or cavity/cartridge machining variations.

PERFORMANCE CURVES





© 2020 Sun Hydraulics 2 of 2