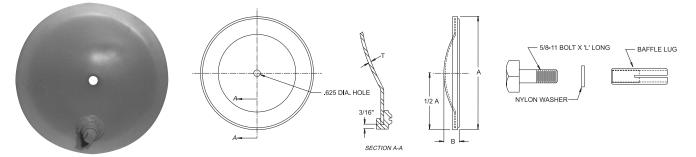
Steel/Stainless Endcovers



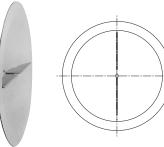
End Cover Size	*Endcover Kit without Drain Part No.	*Endcover Kit with 3/4" NPT Drain Part No.	+Endcover Only without Drain Part No.	+Endcover Only with Drain Part No.	*Endcover Kit with #12 SAE Drain Part No.	+Endcover Only with #12 SAE Drain Part No.
			STEEL E	NDCOVERS		
10"	5067	5068	5070	5072	5053-D	5053
12"	5080	5080-D	5085	5086-D	5054-D	5054
14"	5065	5066	5071	5073	5055-D	5055
16"	5087	5087-D	5089	5090-D	5056-D	5056
18"	5091	5091-D	5095	5094-D	5057-D	5057

End	*Endcover Kit	*Endcover Kit	+Endcover Only	+Endcover Only		End		Dimens	ions	Н	
Cover Size	without Drain Part No.	with 3/4" NPT Drain Part No.	without Drain Part No.	with Drain Part No.		lover Size	А	В	T	L	Access Hole Dia.
	S	TAINLESS STEEL EN	DCOVERS			10"	10 ³ /4"	17/8"	10 GA	1 ¹ /4"	8"
•10"	5067-SS	5067-D-SS	5070-SS	5072-D-SS		12"	12 ⁵ /8"	$2^{1}/8$ "	7 GA	1 ³ /4"	10"
12"	5080-SS	5080-D-SS	5085-SS	5085-D-SS		14"	14 ⁵ /8"	27/16"	7 GA	1 ³ /4"	12"
•14"	5065-SS	5065-D-SS	5071-SS	5071-D-SS		16"	165/8"	211/16"	7 GA	2"	14"
16"	5087-SS	5087-D-SS	5089-SS	5089-D-SS		18"	18 ⁵ /8"	215/16"	7 GA	2 ¹ /2"	16"
•18"	5091-SS	5091-D-SS	5095-SS	5095-D-SS	•Ni	on Ctor	k Itama				
					•IN (011-5100	k Items				

*NOTE: Endcover Kit Includes – (1) endcover, (1) buna-n gasket, (1) 5/8-11 bolt, (1) nylon washer, (1) baffle lug +NOTE: Endcover Only Includes – (1) endcover, (1) buna-n gasket

Endcovers with Flow Restrictors





Recommended Torque=15ft/lb

Vescor Endcovers with flow restrictors are a 1 piece unit to restrict the flow of fluid around baffle and endcover dome.

Benefits

- Available in 12", 14", 16", 18" standard endcover sizes
- Easily replaces existing endcover
- Unique 1 piece design, no drilling required
- Readily available from stock
- Uses standard endcover gasket
- Recommended Torque:15 ft/lb

NOTE: Stainless Steel Also Available Upon Request

End Cover	Difficisiona Endeover		Steel Endcover w /Restrictor	Steel Endcover w/Restrictor	Steel Endcover w/Restrictor			
Size	A	В	C	T	Openings	with Drain	without Drain	w/SAE #12 Drain
12"	4 ¹ /2"	9 ⁷ /8"	1 ¹ /2"	7 GA.	10"	5080-R	50800-R	50540
14"	5"	11 ⁷ /8"	1 ¹ /2"	7 GA.	12"	5065-R	5066-R	50550
16"	5 ⁵ /8"	12 ¹ /8"	1 ³ /4"	7 GA.	12 ¹ /4"	5087-R	50870-R	50560
18"	7 ¹ /2"	15 ⁷ /8"	2 ¹ /4"	7 GA.	16"	5091-R	50910-R	50570

5/32

NOTE: WITH VESCORS' POLICY OF CONSTANTLY IMPROVING ITS PRODUCTS, SPECIFICATIONS ARE SUBJECT TO CHANGE WITHOUT NOTICE.

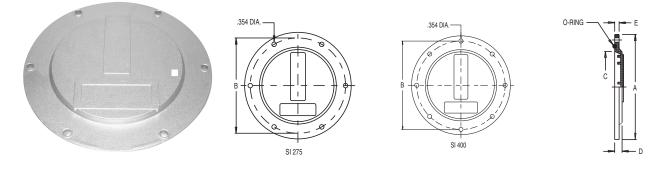


END COVERS

SI Type Endcovers

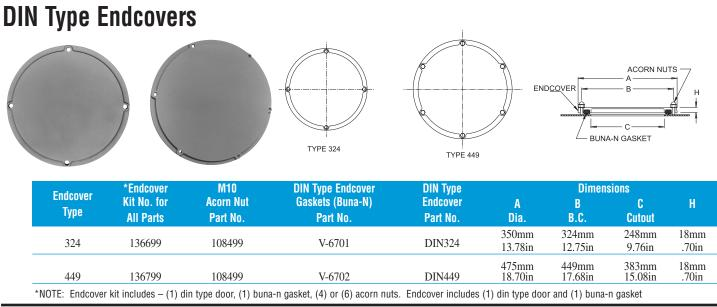
Features

- Cast Aluminum
- · Embossed area for sight gauge mounting

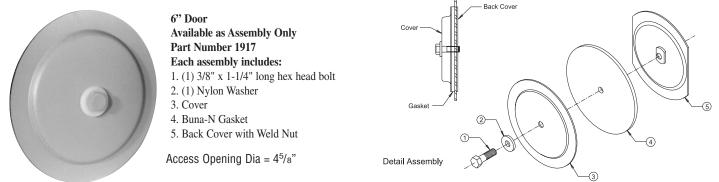


	Endcover Kit	O'Ring Gasket	SI Type	Dimensions					
Endcover Type	Part Number	Part Number	Endcover Part Number	A	В В.С.	C Cutout	D	E	Qty. Holes
SI275	136099	OR8850	SI275	10.83	10.04	7.88	0.91	0.47	6
SI400	136199	OR81350	SI400	15.75	14.96	12.75	0.91	0.47	8

Note: Endcover Kit includes(1) SI type endcover and (1) buna-n o-ring gasket



6" Endcover



Tan

NOTE: WITH VESCORS' POLICY OF CONSTANTLY IMPROVING ITS PRODUCTS, SPECIFICATIONS ARE SUBJECT TO CHANGE WITHOUT NOTICE. 60

Removable Endcover Brackets



BAFFLE LUG A/2 - B/2 CENTER LINE ŧ. OF DOOR NYLON WASHER ð 2-1/4 3/4 X 7/16 SLOT 1-1/2 AREA INSIDE RESERVOIR STUD LOCATIONS (2) STUDS 'B' DIMENSION APART

CENTER LINE OF

REMOVEABLE

DOOR BRACKET



(1) hex head bolt

A

14"

14"

14"

14"

14"

14"

Dimensions (inches)

A/2

7"

7"

7"

7"

7"

7"

В

55/16"

55/16"

55/16"

55/16"

55/16"

55/16"

TANK WALL

ENDCOVER

HEX HEAD BOLT

VESCOR® Removable Endcover Brackets are used when a baffle is unavailable to mount endcover and access to inside of reservoir is required.

Each Removable Endcover Bracket Includes:

- (1) Removable Endcover Bracket
- *(2) Studs 3/8" x 3/4" long,
- *(2) 3/8" hex nuts, *(2) lockwashers
- *When installed by VESCOR®

			ON CENTER LINE		CKET INSTAI			
Endcover	Access Hole	Vescor Part	Dimensions (inches)					
Diameter	Diameter	Number	Α	A/2	В	B/2		
10"	8"	V-5393	12"	6"	10"	5"		
12"	10"	V-5392	14"	7"	12"	6"		
14" / 16"	12" / 12 ¹ /4"	V-5390	16¼"	81⁄8"	14¼"	7½"		
18"	16"	V-5391	20"	10"	18"	9"		

Benefits:

Endcover

Description

12" w/ no drain

14" w/ no drain

12" w/ 3/4" NPT drain

14" w/ 3/4" NPT drain

12" w/ #12 SAE drain

14" w/ #12 SAE drain

· No welding of studs to mount · Quick and easy endcover installation • Available for 12" and 14" endcovers only

(1) endcover with gasket

Available as kit only - Each kit includes:

Access

Hole

Diameter

10"

12"

10"

12"

10"

12"

(1) removable endcover spider (1) nylon washer

Vescor

Part

Number

5060-12-S

5060-14-S

5060-12-N-S

5060-14-N-S

5060-12-S-S

5060-14-S-S

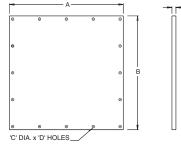
Removable Endcover Spider Kit



VESCOR® Removable Spiders are used when a baffle is unavailable to mount endcover and access to inside of reservoir is required.

Multiple Bolt Endcovers





TYPICAL REMOVABLE ENDCOVER

SPIDER INSTALLATION

12"/14" ENDCOVER PART NO. 5080/5065

NYLON WASHER PART NO. 5083

TANK WALL

AREA OUTSIDE RESERVOIR

ENDCOVER SPID PART NO. 5060

AREA INSIDE

VESCOR® Multi Bolt Endcovers can be used on hydraulic reservoirs when a baffle is unavailable to mount a standard endcover and access to reservoir is required.

Benefits:

- Available in 3 sizes
- · Multi-bolt for positive sealing
- · Weld studs from exterior of reservoir
- · Readily available from stock
- · Buna-N gasket available from stock

Endcover	Access Hole	Vescor Part	Dim	ensions (ind	Qty.	Buna-N Gasket		
Size	Size	Number	А	В	C	D	T	Part Number
18" x 18"	16" x 16"	5334	18"	18"	7/16"	16	¹ /4"	5335
12" x 14"	10" x 12"	5283	14"	12"	7⁄16"	16	¹ /4"	5079
24" x 24"	22" x 22"	5338	24"	24"	7/16"	24	¹ /4"	5339

61 NOTE: WITH VESCORS' POLICY OF CONSTANTLY IMPROVING ITS PRODUCTS, SPECIFICATIONS ARE SUBJECT TO CHANGE WITHOUT NOTICE